PACK INCLUDES:
Unique Selling Points
How to Demonstrate and Sales Tools
Surgeon Feedback/Invitation to Return Form
Marketing Support



Product Launch Pack



CORONET™ Clear-Vue™ (PK) Recipient Vacuum Trephine

08/09/2016

Clear-Vue™ Recipient Vacuum Trephine Launch Pack

Date of Issue: 08.09.2016	Ref : LP_COR_001 09/16
Issued By: Felicity Jones	Contact: felicity.j@networkmedical.co.uk
Product Name: Clear-Vue™ Recipient Vacuum Trephine	Brand: CORONET
Patented Protected: Patent Pending	Trademarked: Yes

Contents:

Intended Use	Page 2			
Unique Selling Points (USP)/ Competitive Feature	Page 2			
Product Description	Page 2			
Size Range and Codes	Page 3			
Material Specification	Page 3			
Packaging and IFUs	Page 4			
Sterilisation	Page 4			
EU Directive Conformity	Page 4			
CE Certificate	Page 5			
How to Demonstrate	Page 6			
Key Feature Diagram	Page 7			
Key Discussion Points	Page 8			
Surgeon Feedback Form/Invitation to Return	Page 9			
Add on Products to Sell at Same Time	Page 10			
Similar Products Already on Sale	Page 10			
Main Competitor Products	Page 10			
Sales and Marketing Support Materials				
o Images	Page 11			
o Brochure	Page 12			
Specification Sheet/Card	Page 12			
Sell in Sheet	Page 12			
Webpage	Page 13			
Webpage E-blasts/E-mail Marketing Support	Page 13			
 Exhibition Graphics 	Page 13			
Press Release	Page 14			
O TTESS NCICUSE	Page 14			





Clear-Vue™ Recipient Vacuum Trephine Launch Pack

Intended Use:

The CORONET™ Clear-Vue™ Recipient Vacuum Trephine is designed specifically for performing a full Penetrating Keratoplasty (PK) on the recipient eye, during corneal graft surgery.

Unique Selling Point (USP)/Competitive Feature:

Next Generation Vacuum Formation

The Clear-Vue[™] is the only Trephine on the market not to effect the topography of the Cornea. The patent protected skirt sits on limbus as opposed to cornea and conforms to all topography's. Whilst the vacuum forms away from incision and holds trephine securely in place with minimal impact on IOP.

Product Description

The CORONET™ Clear-Vue™ Recipient Vacuum Trephine has been specifically designed to deliver a reliable and consistent vertical incision, giving improved wound architecture and reduced endothelial cell loss.

The trephine features exclusive CORONET™ *Cathedral* Blade Technology, creating an ultra-thin and sharp blade, to minimise undercut and tissue distortion. *Blade progression 0.063mm downward per quarter turn and 0.252mm per full rotation.

- Developed specifically for full Penetrating Keratoplasty surgery (PK)
- Lightweight and transparent body with open windows for 360° visualisation
- Patent pending skirt sits on limbus as opposed to cornea and conforms to all topography's
- Vacuum function forms away from incision and holds trephine securely in place with minimal impact on IOP
- Improved cross hair for easier centralisation
- Ultra-thin blade provides improved approximation between the donor button and patient cornea
- Ergonomic finger grips work in harmony with natural hand position
- Marker pin feature enables tracking of blade progression
- Supplied sterile, single use only, one per box, declared 3 year shelf life
- Manufactured in the UK





Clear-Vue™ Recipient Vacuum Trephine Launch Pack

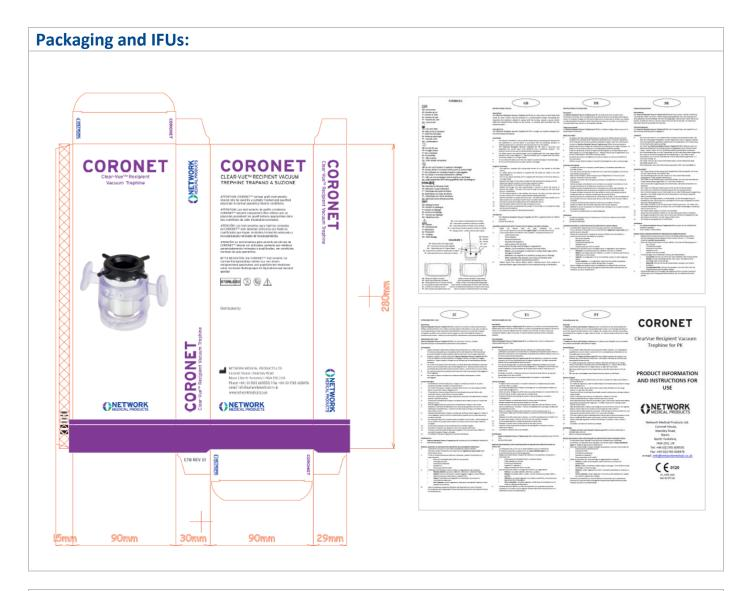
Size Range and Codes:			
Trephine Size (mm)	Product Code		
6.50	51-842-6.50		
6.75	51-842-6.75		
7.00	51-842-7.00		
7.25	51-842-7.25		
7.50	51-841-7.50		
7.75	51-842-7.75		
8.00	51-842-8.00		
8.25	51-842-8.25		
8.50	51-842-8.50		
8.75	51-842-8.75		
9.00	51-842-9.00		
9.50	51-842-9.50		

roduct Component	Specification
rephine Blade and cross hair	Stainless Steel (Blade Depth 1.15mm)
rephine Body and finger grips	Polycarbonate
kirt	Thermoplastic Elastomer
lack Capstan	ABS
ubing	Medical Grade Silicone
yringe	Luer-Lok (5ml capacity)
ister Packaging	0.76mm PETG Blister/ TYVEK Lid (271mm x 82mm)
Outer Box/Carton	500 Micron Printed White Boxboard





Clear-Vue™ Recipient Vacuum Trephine Launch Pack



Sterilisation:

Products are sterilised by Ethylene Oxide (EO) according to a validated cycle and the requirements of BS EN ISO 11135-1:2007, by an approved sterilisation sub-contractor, Synergy Health Plc. Doncaster, England. The products have a declared sterile shelf life of three years. Devices are designated for Single Use Only.

Conformity to the European Directives:

The CORONET™ Recipient Vacuum Trephine is are classified as a surgically invasive device intended for transient use, (Rule 6, Annex IX 93/42/EEC Medical Devices Directive, as amended by 2007/47/EEC) and is therefore classified as a Class IIa device.





Clear-Vue™ Recipient Vacuum Trephine Launch Pack

CE Certificate:



GB13.88234

http://www.networkmedical.co.uk/app/uploads/2016/06/SGS-GB13.88234.pdf



Clear-Vue™ Recipient Vacuum Trephine Launch Pack

How to Demonstrate:

- 1) Using the finger grips, hold the Clear-Vue[™] on its side, allowing the surgeon to view the trephine blade through the window.
- 2) Looking through the window, slowly ¼ turn the capstan head anti-clockwise until the blade is in line with the outer tube.
- 3) Once the blade is in line with the outer tube stop, the blade is now zeroed
- 4) Next evacuate the air from the syringe by pressing in the plunger
- 5) Holding the syringe plunger in, place the Clear-Vue™ onto a demonstration eye or similar item
- 6) Release the syringe plunger to form a vacuum, and remove hand from Clear-Vue™
- 7) The Clear-Vue™ will now stay in place, to demonstrate gently nudge on both left and right finger grips
- 8) Next ¼ turn the capstan head clockwise to demonstrate the cut
- 9) Finally press the syringe plunger in and hold whilst lifting the Clear-Vue™ to remove





















Clear-Vue™ Recipient Vacuum Trephine Launch Pack






Clear-Vue™ Recipient Vacuum Trephine Launch Pack

Key Discussion Points:

- Easy and consistent vacuum is formed on the white sclera firm but gentle
- · Vacuum maintains integrity of underlying structures
- Cornea remains in optimum anatomical position to produce a vertical cut
- Vacuum formation designed not to cause excessive increase in IOP
- Proprietary soft skirt conforms to any corneal topography
- Lightweight body with open windows to view corneal surface
- Ergonomic design of finger grips for user control
- Anti-reflective black head with notch for orientation
- CORONET™ Cathedral blade technology


CORONET™ TREPHINE CATHEDRAL BLADE TECHNOLOGY






Smooth ultra-sharp 70 nanometer trephine blade edge Double bevelled and multi-faceted Cathedral Structure

TRADITIONAL TREPHINE STANDARD BLADE DESIGN TECHNOLOGY





Rough trephine blade edge with imperfect finish Single bevelled blade edge on outside only



Clear-Vue™ Recipient Vacuum Trephine Launch Pack

Date:				- NT S	•		
Rep:			1	7.50			
Hospit	al:		6		20		
Surge							
Proced				100			
Currer	t Recipient Trephine Preference (Company/Product/SKU)						
	rate the 51-842 CORONET™ Clear-Vue™ against your curr red product	ent	1= worse , 3 = same, 5 = better				
preiei	eu product	1	2	3	4	5	
1.	Set up time/ Ease of use		_		-		
2.							
3.	Vacuum formation at start of procedure						
4.	Visibility of cornea during procedure						
5.	Control/Precision of cut						
6.	· /						
7.							
8.	Vacuum stability throughout procedure						
How n	nany ¼ turns for the blade to contact the cornea						
	nany ¼ turns for the blade to expose the aqueous						
'lease	provide any positive/negative comments regarding your	evaluation:					
	ting Surgeon Signature:	Pate:					





Clear-Vue™ Recipient Vacuum Trephine Launch Pack

Add on CORONET™ Products to Sell at the Same Time:



51-835 CORONET™ Donor Punch



51-850 CORONET™ Donor Vacuum Punch



51-935 CORONET™ Artificial Anterior Chamber

Similar CORONET™ Products Already on Sale:



51-840 CORONET™ Recipient Vacuum Trephine



51-901 CORONET™ Standard Trephine with Cross Hair

Main Competitor Products:



Moria



Katena/ Hessburg



Surgistar

10 | Page



Coronet House, Kearsley Road, Ripon, North Yorkshire, HG4 2SG, UK
Tel: +44 (0)1765 609555 Fax: +44 (0)1765 608476
info@networkmedical.co.uk| www.networkmedical.co.uk

Clear-Vue™ Recipient Vacuum Trephine Launch Pack

Sales and Marketing Support Materials: Product/Lifestyle Images



Clear-Vue™ Product Image 1



Clear-Vue™ Product Image 2



Clear-Vue™ Product Image 3



Clear-Vue™ Product Image 4



Clear-Vue™ Product Image 5



Clear-Vue™ Product Image 6



Clear-Vue™ Product Image 7



Clear-Vue™ Product Image 8



Clear-Vue™ Lifestyle Image 1



Clear-Vue™ Lifestyle Image 2



Clear-Vue™ Lifestyle Image 3




Clear-Vue™ Lifestyle Image 4





Clear-Vue™ Recipient Vacuum Trephine Launch Pack

Sales and Marketing Support Materials:





Brochures

Includes complete CORONET™ range, key product features and blade technology overview

http://www.networkmedical.co.uk/app/uploads/2016/08/Network-Medical-CORONET-Brochure.pdf

Available as PDF download via website, printed copies also available on request







Specification Sheet

Product specific information, includes product features, size options and codes, material specification, sterilisation and EU directove conformity information.

http://www.networkmedical.co.uk/a pp/uploads/2016/07/CORONET-51-845-CLEAR-VUE-Recipient-Vacuum-Trephine-Spec-Sheet.pdf

Available as PDF download via website



Clear-Vue™ Recipient Vacuum Trephine Launch Pack

Sales and Marketing Support Materials:



Sell in Sheet

Product specific information focused on competitive strengths and reason to purchase

http://www.networkmedical.co.uk/distributor-welcome/

Available as PDF download via distributor zone



Website

Dedicated product page with spec sheet and brochure download button

Home page product spot light feature

Also available on PK surgery page and recommended product lists

http://www.networkmedical.co.uk/ophthalmic/pioduct-type/trephines/coronet-clear-vue/

**Brochure and spec card download link can be sent direct to customers via email



Clear-Vue™ Recipient Vacuum Trephine Launch Pack

Sales and Marketing Support Materials:



E-Blasts/E-mail Marketing

E-mail marketing support available on request List of email contacts required

Detailed analysis summary reports with indivudal response data and action plan available post email-blast



Exhibition Graphics

H 200cm x W 800cm Pop up/Roller banner artwork available on request (as per image)

PDF file format





Clear-Vue™ Recipient Vacuum Trephine Launch Pack





Accompanying Press Release Image

Press Release

Press Release to be circulated between September-November 2016

Next Generation Vacuum Trephine Technology

The launch of the CORONET™ Clear-Vue™ by Network Medical marks a step change in corneal trephine technology.

Developed to address the challenges of eye topographies, the Clear-Vue[™] features a soft adaptive skirt, which conforms to the individual patient.

The unique design features a lightweight and transparent body which sits on the limbus as opposed to the cornea, to form a consistent and secure vacuum away from the incision. In addition to providing 360° visualisation of the cornea throughout the procedure.

The Clear-Vue™ also features ergonomic finger grips to work in harmony with the surgeons natural hand position and a precision cross hair for increased accuracy.

Network Medical has been designing and manufacturing high quality precision trephines for over 20 years.

"Modern technology, materials and design are at the heart of the CORONET™ brand, it is what drives our continuous product innovation" Philip Weston CEO